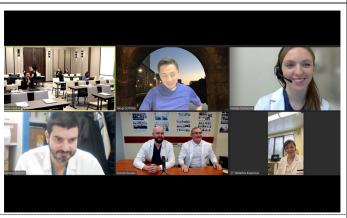
The 57th APAN Meeting -Endoscopy / Russia 2

2024.01.31

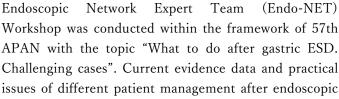
[Connecting institutions]

Eastin Grand Hotel Phayathai (Thailand), Yaroslavl Regional Cancer Hospital (Russian Federation), Kyushu University Hospital (Japan), Cancer Institute Hospital of JFCR (Japan), Loginov Moscow Clinical Scientific Center (Russian Federation), Institute of Plastic Surgery and Cosmetology, Moscow (Russian Federation), Tomsk Regional Oncology Center (Russian Federation), Moscow City Oncology Hospital No. 62 (Russian Federation), Kindai University (Japan), Sapienza University of Rome (Italy), Chulalongkorn University (Thailand)



Monitor shows connected sites

Picture taken at : Kyushu University Hospital



issues of different patient management after endoscopic submucosal dissection for early gastric cancer were discussed with the panel of faculty experts from Japan,

[Comments]

Russia and Italy.

Endoscopic



Teleconference view at Yaroslavl Regional Cancer Hospital

Picture taken at : Kyushu University Hospital

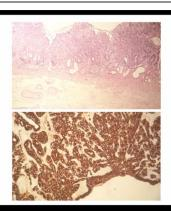


A presented slide

Picture taken at : Kyushu University Hospital



15x12mm, G2, pT1a (m2), INFa, TB0, ly(-), v(-), HM0, VM0, R0.



A presented slide

Picture taken at : Kyushu University Hospital

Follow-up endoscopy in 3 month







Local recurrence in the area of the postoperative scar (biopsy – G1 adenocarcinoma) Abdominal ultrasonography, computed tomography: no signs of recurrence or lymph node metastasis

A presented slide

Picture taken at : Kyushu University Hospital



Dr. Semenova makes a comment

Picture taken at : Kyushu University Hospital