2022.10.13

## The 2nd TEMDEC Japan-Mongolia Webinar

## [ Connecting institutions ]

Mongolia-Japan Hospital (Mongolia)


## [ Comments ]

Educational lectures were held to about 50 participants, mainly physicians and students of Mongolia-Japan Hospital and University. Dr. Nakata made a presentation about pancreatic cancer treatment in Japan and Kyushu University Hospital, focusing on robot-assisted pancreatic surgery. Dr. Kai presented the endoscopic diagnosis of colorectal polyps, imaging diagnosis of colorectal cancer, and CT colonography.



Monitor shows connected sites.

Picture taken at: Mongolia-Japan Hospital



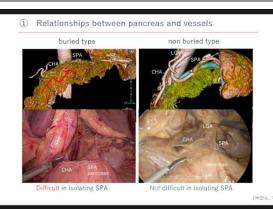
Dr. Kai makes a presentation.

Picture taken at: Mongolia-Japan Hospital




A presented slide from Dr. Nakata.

Picture taken at: Mongolia-Japan Hospital



A presented slide from Dr. Nakata.

Picture taken at: Mongolia-Japan Hospital



Dr. Nakata makes a presentation.

Picture taken at: Mongolia-Japan Hospital



Students listening to the presentation.

Picture taken at: Mongolia-Japan Hospital (Mongolia)